## The Veterinarian's Choice

# Games a





## **Compact & Complete**

## 





#### **Patient ID/Owner Name**

The patient demographic screen is dedicated to the veterinary environment with fields for the animal's name as well as species and breed.



#### Application Selection

The veterinary application software makes it easy to choose from a list of applications before starting the examination. After selecting the application, the system automatically displays the presets corresponding to the chosen purpose. A dedicated application icon is shown on the screen, confirming that the correct settings are selected.



# Measurements and Reports

Confirming Esaote's dedication to the veterinary world, complete veterinary measurement packages, including abdomen, cardiology and reproductive gestational calculations provide easy exam documentation.



#### **Body Marks**

Using a body mark to show the exact position where the scan has been done is useful. But being able to indicate this with a body mark that actually resembles the scanned species is even better. During or after an exam or measurement it is very easy to "mark" the exact field of examination using the dedicated veterinary body marks.



#### **Image Quality**

With both Esaote systems, in any application and with any probe, you can rely on excellent image quality to aid fast and accurate diagnosis.

#### **Features**

- 2 transducer connectors
- 13.3" 90° rotatable widescreen monitor
- Anti-theft security lock
- Long lasting / fast charging battery
- Weight: 7.3 kg (including battery)
- Compact trolley with 2 extra transducer connectors
- Troller for mobile services
- 15 seconds battery based start-up time

The MyLabGammaVET and the MyLabSixVET are based on the same technology platform. Esaote offers the best solution for any situation; the MyLabGammaVET as a lightweight portable for mobile use, or the MyLabSixVET for more stationary use. Both systems can cover all examination needs in your practice; any species and every application, from small to large dogs, cats, exotics to equine and farm animals. From abdominal imaging, reproduction, musculoskeletal to cardiology and advanced cardiology.

# 



#### **Modularity**

Both systems can be configured to your needs. The base is the B/W version with the OPUS SC3123 Micro Convex transducer. Optional standard transducers are available; the systems can even grow in terms of quality with the extended licence transducers and in terms of functionality (Advanced Cardiology) with the Phased Array transducers. Doppler and Color Doppler are additional options to ensure optimal modularity for every need.



#### MyLab™Desk³

With MyLab<sup>™</sup>Desk³ installed on your PC you can easily copy your total archive from the ultrasound system onto standard PC's for convenient reviewing and image processing.



# Wireless Windows® and DICOM Connectivity

Both systems are designed for limitless wireless connectivity and can be easily implemented in any Windows® or DICOM environment. Being equipped with wireless connectivity, easy networking, printing and communication with external PC's are just one click away.



# Remote Trouble Shooting and Services

Your system will be recovered in the shortest time possible. Connected to the internet, Esaote's Service Team can easily troubleshoot any issues, perform proactive maintenance and monitor performance.



#### **Features**

- 3 transducer connectors
- 19" rotatable widescreen monitor
- Transducer cable organiser
- Storage shelf
- Four 360° rotatable wheels
- Height adjustable rotatable keyboard

## **Small Animals**

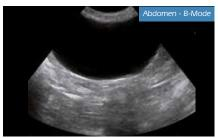




## **Excellent image quality**

MyLabGammaVET as well as MyLabSixVET provide impressive image quality in a wide range of applications. Besides B-Mode, M-Mode and Doppler-Imaging, the systems offer multiple advanced technologies to meet every clinical need.

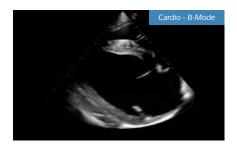












For over 30 years, Esaote has been the market leader in meeting the imaging needs of the veterinarians in their daily practice. Fully dedicated functionality, high image quality, and easy operation are the key attributes. Both MyLabSixVET and the portable MyLabGammaVET are designed to fulfill the small animal veterinarian's expectations.

## **OPUS**

## One Probe Ultrasound Solution



#### **SC3123 Micro-Convex Probe**

This unique micro-convex transducer is designed for abdominal as well as basic heart ultrasounds. Its wide frequency range means it can be used for cats, dogs of different sizes, and exotic animals. This makes SC3123 the truly a 'One Probe Ultrasound Solution' in daily veterinary practice.

#### **Transducers**



#### SC3123

Abdominal scanning and basic cardiology in dogs, cats, and exotic animals.

- 9-4 MHz
- Up to 93° scan angle



#### AC2541

Abdominal imaging, large dogs and large-sized exotic animals

- 8-1 MHz
- Up to 63° scan angle



#### **SL3323**

MSK in dogs and cats and general imaging of exotic animals

- 13-6 MHz
- 40 mm



#### SL1543

MSK in dogs and cats and general imaging of exotic animals

- 13-4 MHz
- 47 mm



#### SL3116

Visualizing very superficial structures in dogs, cats and small exotics

- 10-22 MHz
- 13 mm



#### P2 3-11

Mid/high-frequency phased array transducer for advanced cardiac examinations in midand small-sized species

- 11-3 MHz
- Up to 89° scan angle



#### SP2730

Low-frequency phased array transducer for advanced cardiac examination in larger animals

- 5-1 MHz
- Up to 87° scan angle

# **Equine & Farm Animals**





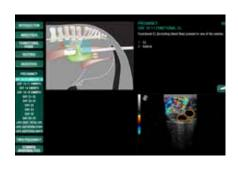






#### Libraries

MyLibrary is an innovative application dedicated tool integrated in both systems for users' reference, which includes anatomical atlas and "How to do" reference images, so users can instantly and easily have access to a fast, thorough and application specific educational environment.





MyLabGammaVET and MyLabSixVET cover all possible equine and farm animal applications. Specific transducers are available for reproductive scanning, tendons and ligaments, cardiac and general imaging. The unique libraries supporting equine reproductive and tendon scanning confirm Esaote's commitment and leadership in the field.

## Veterinary Endorectal Transducer



#### **Veterinary Endorectal Transducer (SV3513)**

The famous Esaote Veterinary Endorectal Transducer has a proven reputation based on its image quality, reliability, ergonomic design, and durability. This transducer is widely used for reproductive and MSK purposes in daily veterinary practice.

#### **Transducers**



#### SV3513

For all frequently occurring cases in daily large animal practice. This probe is excellent for reproductive and basic tendon scanning.



• 50 mm



#### SL3323

The ideal tendon transducer

- 13-6 MHz
- 40 mm



#### L 3-11

Low frequency linear transducer for visibility of deep structures of tendons and ligament in equine

- 3-11 MHz
- 40 mm



#### SL1543

Tendons and ligaments for the demanding specialist

- 13-4 MHz
- 47 mm



AC2541

Transabdominal reproductive scanning, general imaging, and MSK

- 8-1 MHz
- Up to 63° scan angle



SC3123

Specific transducer for hoof and pastern scanning

- 9-4 MHz
- Up to 93° scan angle



#### SP2730

Low-frequency phased array transducer for advanced cardiac examination in equine and large animals

- 5-1 MHz
- Up to 87° scan angle



### Join the Global Leader in Veterinary Imaging

Esaote is the pioneer in ultrasound and MRI in the veterinary field. Esaote has over 30 years of market leadership and is a preferred supplier for veterinary practices, clinics, and research centers, and also for many zoos and wildlife institutions.

Offering the perfect products in terms of quality, functionality, price, service, and education, combined with a deep understanding of veterinarians' needs, guarantees our top position in the veterinary imaging market.

Please challenge us with your imaging, ultrasound, and/or MRI needs in your daily practice or specific projects. We would love to be your imaging partner.

www.esaote.com/veterinary



Esaote S.p.A.
Via E. Melen, 77 16152 Genoa, Italy, Tel. +39 010 6547 1, Fax +39 010 6547 275, esaote@pec.esaote.com
Esaote Europe B.V.

Philipsweg, 1 6227 AJ Maastricht, The Netherlands, Tel +31 433 82 46 00, Fax +31 433 82 46 01, info@esaote.nl

