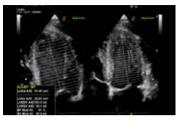


NEVER STOP SEEING THE UNSEEN.



Esaote solutions: make your critical care examination easier





AutoEF

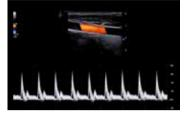
Auto LV border tracking in less than 5 seconds to get Simpson Biplane EF measurement.



microV

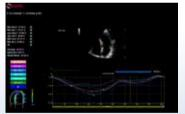
N

Maximum sensitivity to highlight even the smallest flows and the tissue perfusion of the vascularized part.



Oppler

One click to get automatic box positioning, box and line steering, sample positioning and angle correction to facilitate the Doppler acquisition.



XStrain™

Immediate layout of GLS with zero-click technology for clear representation of the segments' contractility and bull's eye score.



@Scan

Continuous automatic gain adjustment to optimize image quality in real time through a smart algorithm, reducing manipulations.



MyLibrary

On-board reference guide with anatomical, ecographic, how to scan, and textual description.

Esaote S.p.A. - sole-shareholder company - Via Enrico Melen 77, 16152 Genova, ITALY, Tel. +39 010 6547 1, Fax +39 010 6547 275, info@esaote.com

Technology and features are system/configuration dependent. Specifications subject to change without notice. Information might refer to products or modalities not yet approved in all countries. Product images are for illustrative purposes only. For further details, please contact your Esaote sales representative.



VER STOP SEEING THE UNSEEN.